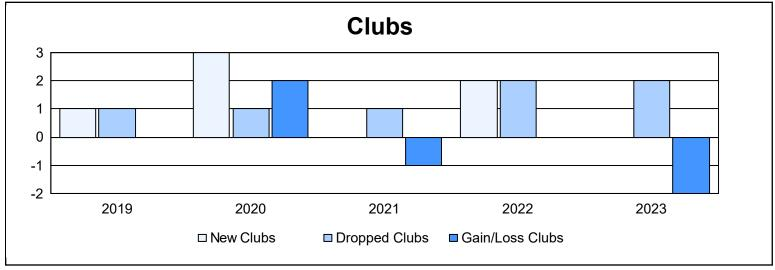
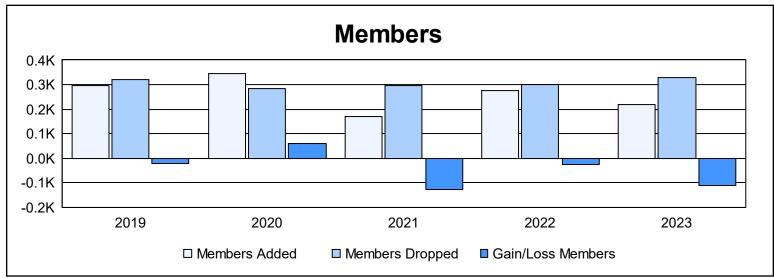
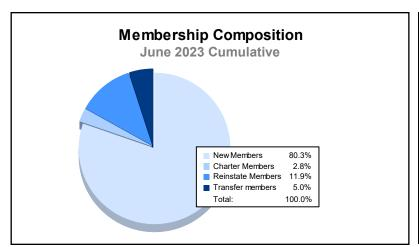
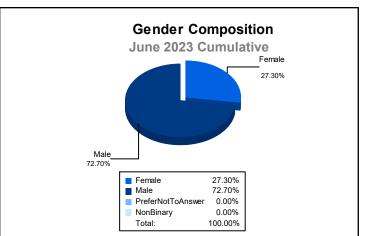
District 355 E As of June 2023 Cumulative

Year	New Clubs	Dropped Clubs	Gain/ Loss Clubs	New Members	Charter Members	Reinstate Members	Transfer Members	Total Member Added	Total Members Dropped	Gain/ Loss Members
2018-2019	1	1	0	259	26	10	2	297	320	-23
2019-2020	3	1	2	242	97	5	1	345	285	60
2020-2021	0	1	-1	162	0	6	0	168	297	-129
2021-2022	2	2	0	179	83	6	7	275	299	-24
2022-2023	0	2	-2	175	6	26	11	218	329	-111
Average	1	1	0	203	42	11	4	261	306	-45









MBR0065 Page 2 of 2 5/10/2024 0:28:01PM